
7. Level 2 Repair

7-1. Components on the Rear Case





7-1



منبع مقاله tamiraat.com

7-2. Pre-requisite

Tweezers / Disass'y Stick / Screw Driver/ Dissolution jig.	Anti-statoc Gloves
OCTA Disassembly Holder	Anti-static Mat
Acryl Jig Rework Form	Glass Absorbers (2ea)
	RG-201
Tape Rework Form	Mobile Dryer




منبع مقاله tamiraat.com


7-3. Parts which must be changed after repair

Assy_OCTA_Tape [GH81-13024A]	
Assy_OCTA_CU_SHEET [GH81-13050A]	
Touck Key TOP TAPE [GH81-13060A]	



7-4. Disassembly







7-5



7-5. assembly









